

- 8 channels of inputs for single and three phase power monitoring
 - Days of continuous recording at a sample rate of 6,250 Hz per channel
 - Transients, glitches and disturbances captured at 200 kHz per channel
 - Measures a wide range of power parameters with AstroPower™ software, including RMS current and voltage, real and reactive power, power factor and THD



Measurement has never been this easy

POWER MONITORING & DATA ACQUISITION IN ONE SYSTEM!

Mar Astro-Med, Inc

(9)

3-Phase A

V-Phase 9

Augs

3 pt Wye

Phase A

2.13

1.89

0.98

0.887

Phase C

3.88

3.88

0.01

Phase B

2.13 -1.89

-0.99

-0.886

Total

8.14

3.88

0.01

0.477

DASH BXPM

Astro-Med has combined the versatility of our Dash 8Xe with our innovative AstroPower™ monitoring software to give you the all new Dash 8XPM. The Dash 8XPM delivers the capabilities of a high-end data acquisition recorder and a dedicated power monitoring system in one useful tool.

Using the standard Dash 8Xe software, the system operates as a powerful data acquisition recorder that can be used for long term trend recording, traditional data capture and oscilloscope recording for maintenance troubleshooting applications.

Switching to AstroPower monitoring software allows monitoring of power quality and disturbances that can disrupt the operation of electrical equipment. The user can record power trends, events and transients for days, weeks or months at a time.

REAL-TIME DISPLAY

forms side by side, overlapped or View voltage and current way grouped together logically. User defined waveform and back-

ONE TOUCH

ACQUISITION . Start recording at the



In addition to power monitoring, the Dash 8XPM gives you the functionality of the popular Dash 8Xe data acquisition recorder. You can capture 8 channels of data directly to a 73 GB hard drive at sample rates from one sample per minute to 200 kHz per channel. It lets you capture trend data, transient/glitch data based on intelligent triggers and gives you high speed digital scope recording.

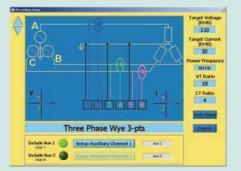
SIMPLIFIED OPERATION

elections for ease of use.

TOUCH-SCREEN DISPLAY

SPLIT-SCREEN ANALYSIS

AUTO-CONFIGURATION



Choose a recording setup and AstroPower automatically configures your inputs for single phase, split phase, Delta or Wye recording applications.

Channels 7 & 8 can be used as auxiliary inputs to record any signal type, including tachometer signals, thermocouples, and other AC or DC, high or low

MODULAR INPUTS



The Dash 8XPM's modular inputs give you the flexibility you need in a portable troubleshooting tool. From high voltage, isolated inputs for voltage and current channels to DC bridge and thermocouple inputs for auxiliary channels, the Dash 8XPM has a variety of modules to meet your needs.

VOLTAGE PROBES

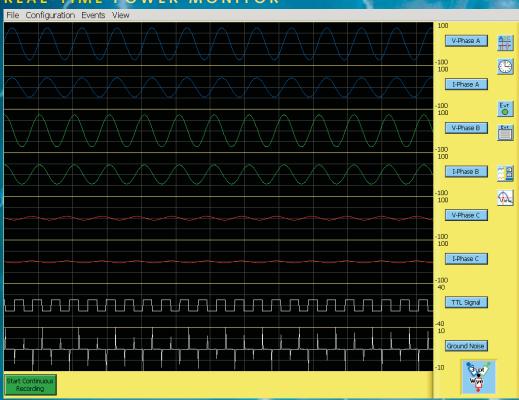
Various sizes and ranges are available for a wide variety of power applications.



real-time data display

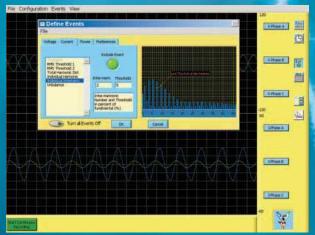
The Dash 8XPM operates with an intuitive real-time touch-screen display that allows the user to view, record and analyze data in a variety of formats.

REAL-TIME POWER MONITOR



The monitoring screen provides real-time display of waveform data

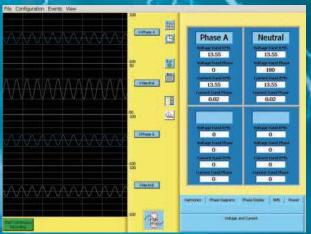
RECORDER ENVIRONMENT



Based on user input of target parameters, AstroPower optimizes input performance and resolution by automatically configuring settings such as display and unit scaling along with attenuator selection...all prior to recording!

Key system parameters such as target voltage and current, transformer ratios and 50 or 60Hz power frequency are all user definable.

SPLIT-SCREEN ANALYSIS

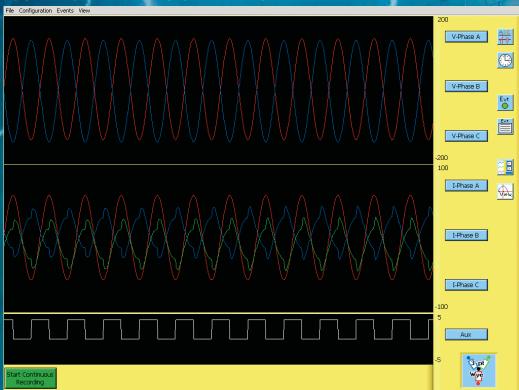


The analysis window provides voltage and current harmonics, phas relationships and diagrams along with RMS voltage and current information in real time.

data capture: continuous recording mode

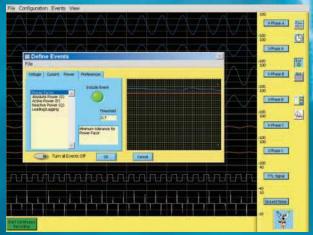
AstroPower allows you to monitor and log power trends, including power interrupts, power sags, power swells, frequency deviations harmonics, interharmonics and unbalances, in real-time. Thousands of power events can be logged to file for later review!

MONITOR AND LOG EVENTS



Capture power trends in continuous mode which allows up to 88 hours of continuous recording at a sample rate of 6.250Hz per channel.

EVENT DEFINITION



AstroPower allows a user to easily setup and record critical power events.

Voltage: Interrupts, sags, swells and frequency.

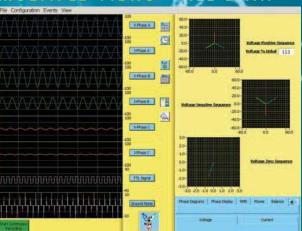
Current: RMS threshold definition that allows triggering on target current and event thresholds.

Voltage & Current: *Transients, individual/total harmonics, Individual interharmonics and unbalance conditions.*

Power: Power factor, absolute, active, reactive and leading/lagging

nower events

MULTIPLE VIEWS - ALL BATA

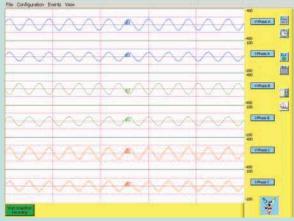


The informative split screen analysis screen provides real time information while recording.

data capture: transient/snapshot recording mode

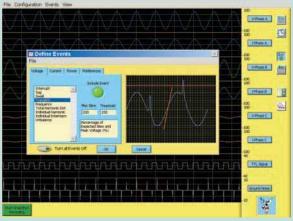
The Dash 8XPM with AstroPower lets you monitor and record transients and glitches for later review and analysis. Transients are sampled at 200 kHz per channel, which provides great resolution for identifying power glitches and other problems.

TRANSIENT RECORDING



The Dash 8XPM will monitor your signals and trigger a capture on a pre-defined event. No data is recorded until your signals violate pre-defined parameters, optimizing hard drive space. The system will automatically re-arm after a capture so you won't miss capturing any power anomaly.

TRANSIENT/SNAPSHOT EVENT SETUP

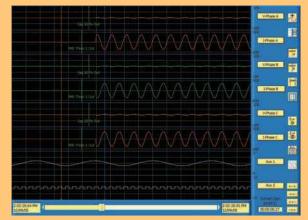


When a transient event occurs, the Dash 8XPM captures 100 milliseconds of pre-event data and 100 milliseconds of post-event data, giving you just the information you need while minimizing hard drive usage. Transient events are captured at a sample rate of 200 kHz per channel, quick enough to capture even the fastest glitch.

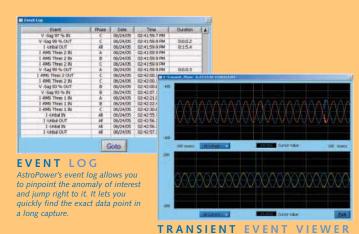
review and analyze results

Once events, transients and continuous data have been captured, the AstroPower review software lets you quickly and easily review and analyze results. With no PC required for review and analysis, the system is the ideal on-site troubleshooting tool.

INFORMATIVE REVIEW SCREENS



Use the marker text function to provide event labels for ease of viewing. Cursors are available for measurements and for zooming in on critical events.

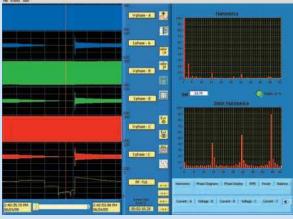


The system lets you evaluate transients captured at 200 kHz per channel with the transient event viewer. You can view one or all channels simultaneously for each event while cursors allow detailed measurements of your data.

review and report your data

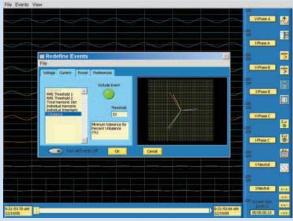
AstroPower lets you rescan captured files for power events, ideal for sorting your captured data. AstroPower's multifunctional review capabilities give the user all the information needed to evaluate and troubleshoot power quality issues.

VIEWING WINDOW



The reviewer environment allows you to analyze a data capture in a number of ways. You can expand or compress your viewing area, scroll through your data or add additional plots of events that have been recorded.

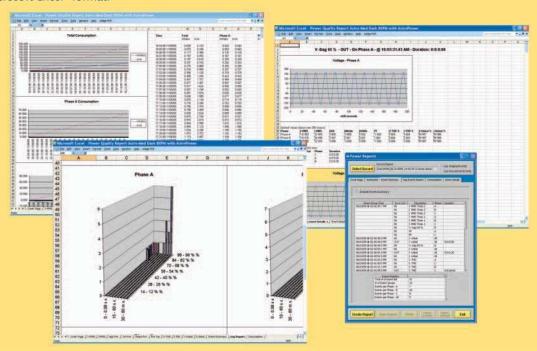
REDEFINE EVENTS POST DATA CAPTURE



AstroPower's unique graphical interface gives the user the capability to rescan a previous capture to view specific events of interest and focus on data of interest.

AstroPower - offline review

AstroPower Review is a versatile offline analysis package that is included with the Dash 8XPM. This offline tool provides the same review functionality as the Dash 8XPM on your personal computer. In addition, AstroPower Review features a comprehensive report generator, which compiles your data into clear, easy-to-read reports and exports them in either ASCII text or Microsoft Excel® format.



SPECIFICATIONS

Color Display

Display

Waveform display Viewing area

resolution

Touch screen

Signal Modules

Maximum modules

Supported modules

Channels

Auxiliary channels **IHV1** Module Maximum voltage Bandwidth

IHV2 Module Maximum voltage

Bandwidth **Continuous Recording**

Recording method Sample rate

Drive capacity

Continuous Recording time

Recorder Mode

Analysis Continuous recording

Event logging

Review Mode

Analysis Derived channels

Transient Mode Sample rate

Event Logging

Full screen waveform or split screen

w/analysis

Voltage/current or phase groups 15-inch diagonal with 1024 x 768

Full-screen, resistive

8 per unit

IHV1 - voltage/current phase IHV2 - voltage phase 4 voltage, 4 current (when no auxiliary channels are used)

Modules 7 and 8

250Vrms CAT II

39 kHz

600Vrms CAT II, 300Vrms CAT III

34 kHz

Internal disk drive

6,250 samples per second per

channel 73 GByte

up to 88 hours (dependent on free

disk space)

Real-time calculations

All waveforms with one-button

Simultaneous with continuous

waveform recording

Post-capture calculations

Graphic plots of trend data. Includes Vrms, Irms, apparent power, real power, reactive power, power factor, frequency, THD, voltage unbalance

and current unbalance

200,000 samples per second per

channel Yes

Logged Event Types

Voltage Interrupt, sag, swell, transient,

> frequency, total harmonic distortion, individual harmonic, individual

interharmonic, unbalance

Current Transient, RMS thresholds, total

> harmonic distortion, individual harmonic, individual interharmonic,

unbalance

Power Power factor, absolute power, active

power, reactive power, leading/lagging

Analysis Functions

Harmonics/Interharmonics Graphical display for any phase

(voltage or current); total harmonic

distortion percentage

Phase diagrams Vector diagrams for voltage and

RMS values Calculated for all phases, voltage and

Power values Absolute power (kVA), active power

(kW), reactive power (kVAR) and

power factor

Sequential components Positive, negative, and zero sequence;

voltage or current; percentage

150 W maximum (<100 W typical)

unbalanced

Power

Input Voltage Range 102 to 264 VAC Frequency Range 47 Hz to 63 Hz

Power Factor 0.99

Power Consumption

Physical

Enclosure Aluminum

Dimensions 12.6" H x 16.7" W x 4.5" D Weight 22 lbs (with 8 modules)

Environmental

5 to 40°C (40 to 105°F) **Operating Temp** Operating Humidity 10% to 90% non condensing

OTHER EXCITING PRODUCTS AVAILABLE FROM ASTRO-MED



Dash 18X: Features 18 channels of universal inputs, data acquisition to internal hard drive at 100 kHz sample rate per channel.



Dash 8Xe: Features 8 channels of modular inputs, data acquisition to internal hard drive at 200 kHz sample rate per channel.



Dash 8HF: Features 8 channels of analog inputs, data acquisition to internal hard drive at 2 MHz sample rate and 200 kHz bandwidth.

Astro-Med, Inc TEST & MEASUREMENT PRODUCT GROUP

World Headquarters

Astro-Med Industrial Park West Warwick, Rhode Island 02893 U.S.A. Phone (401) 828-4000 • Fax (401) 822-2430

E-mail: mtgroup@astromed.com Web Site: www.astro-med.com Toll-Free Phone (U.S.A. only): (877) 867-9783

FACTORY SALES AND SERVICE CENTERS

CANADA • Astro-Med, Inc., 648 Rue Giffard

Longueuil, QC J4G 1T8 Canada • Tel. (450) 651-7973 / Fax (450) 651-8987 Toll-Free Phone (Canada only): (800) 565-2216

UNITED KINGDOM • Astro-Med House, 11 Whittle Parkway

Slough, Berkshire SL1 6DQ • Tel. 01628 668836 / Fax 01628 664994

FRANCE • Astro-Med SNC, Parc d'Activités de Pissaloup, 1 Rue Edouard Branly,

78190 Trappes • Tel. (+33) 1 34 82 09 00 / Fax (+33) 1 34 82 05 71

GERMANY • Astro-Med GmbH, Senefelderstrasse 1/T6 D-63110 Rodgau Tel. +49(0)6106-28368-51 / Zentrale 28368-0 / Fax +49(0)6106-771121

ITALY • Astro-Med S.R.L., Via Plezzo 8, 20132 Milano Tel. (+39)-02-26411909 / Fax (+39)-02-26412828